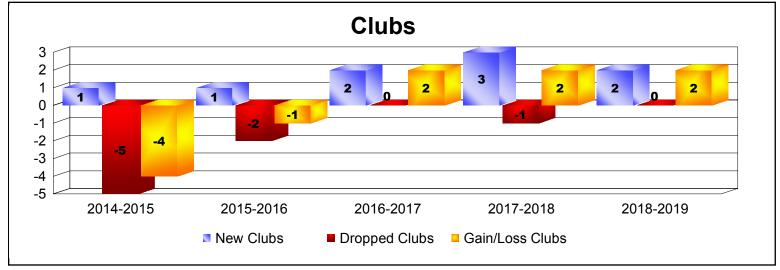
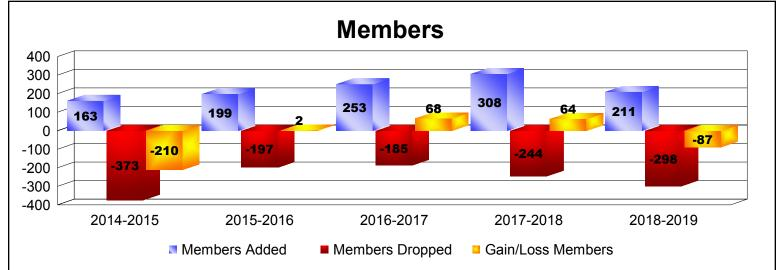
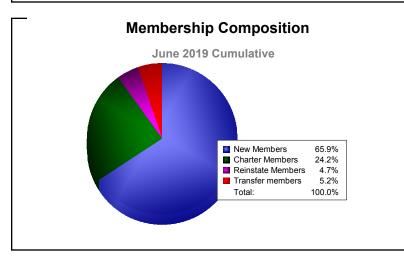
District LD 5

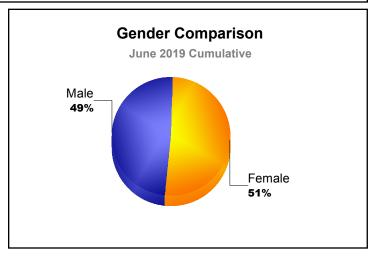
As of June 2019 Cumulative

Year	New Clubs	Dropped Clubs	Gain/ Loss Clubs	New Members	Charter Members	Reinstate Members	Transfer Members	Total Member Added	Total Members Dropped	Gain/ Loss Members
2014-2015	1	-5	-4	124	28	6	5	163	-373	-210
2015-2016	1	-2	-1	159	25	10	5	199	-197	2
2016-2017	2	0	2	188	46	7	12	253	-185	68
2017-2018	3	-1	2	191	102	7	8	308	-244	64
2018-2019	2	0	2	139	51	10	11	211	-298	-87
Average	2	-2	0	160	50	8	8	227	-259	-33









MBR0065 Page 1 of 1 10/3/2019 3:07:45PM